




# DOUBLE AXES GATE BOPLAN SAFETY GATES

Revision: 8 February 2024 4:28 PM Boplan reference: AG0120...

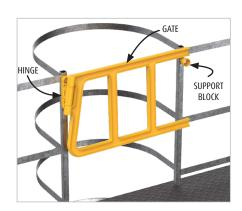




## **PRODUCT SPECIFICATIONS**

| APPLICATION            |  |  |
|------------------------|--|--|
| Environment            | Fall protection for cage ladders and elevated platforms (with an opening up to 950mm). Indoor and outdoor environment. Extremely saline environments such as drilling platforms. Chemical industries near corrosive, chemical substances.  |  |
| Features               | Self-closing safety gate (gravity).  Opens to the left or to the right.  Opens over an angle of 120°.  Can be cut on size (Cutting will be charged separately).  Can be mounted on different type of poles or profiles.  Designed with rounded elements that prevent snags in clothing or limbs.  Colored into the mass.  Eco-friendly with 100% recyclable material.  Non - corrosive.  UV-resistant.  Fire class V-0 according to UL94 (US Standard for Safety of Flammability of Plastics).  Impervious to most chemical products*.  Positively tested up to 150.000 cycles (open/close). |  |
| Advisory speed         | Not intended for vehicle impact.   |  |
| MATERIAL               |  |  |
| Gate / hinge / stopper | High Impact Thermoplastic Engineered Polymer (HI-TEP) - Fire class V0* - Non conductive  |  |
| Fixations              | Stainless steel A4   |  |
| STANDARD COLORS        |  |  |
| Gate / hinge / stopper | Yellow Ral 1003 (Signal Yellow)  |  |
| FIXATIONS (included)   |  |  |
| To fix hinge           | Fix hinge block to plate: Bolts: M10x30mm - stainless steel (2x) Washer M10 - stainless steel (2x)  Mount hinge assembly to surface: Bolts: M12x80mm - stainless steel (2x) Washer M12 - stainless steel (4x) Locknut M12 - stainless steel (2x)   |  |
| To fix support block   | Bolts: M12x80mm – stainless steel (1x) Washer M12 – stainless steel (2x) Locknut M12 - stainless steel (1x)  |  |

 $<sup>\</sup>ensuremath{^{\circ}} \text{Ask your local sales office for resistance to specific chemicals.}$ 



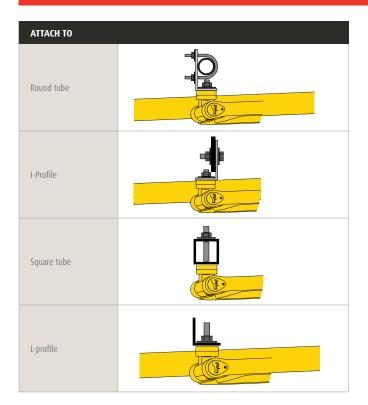








#### FEATURES AND FUNCTIONALITY - AG DOUBLE AXES GATE



| REQUIREMENTS            |  |  |
|-------------------------|--|--|
| Installation            | Always need to close against a post.   |  |
| Operational temperature | -20°C up to 40°C   |  |
| Food proof              | No   |  |
| Use                     | Always to be opened manually. Not indented to absorb vehicle impact.   |  |
| SIZE                    |  |  |
| Section gate            | (H) 65 mm x (W) 40 mm  |  |
| Weight                  | 8,917 kg (version with an opening of 1130 mm; incl hinge, fixations,) 8,364 kg (version with an opening of 950 mm; incl hinge fixations,) 7,085 kg (version with an opening of 870 mm; incl hinge, fixations,) |  |

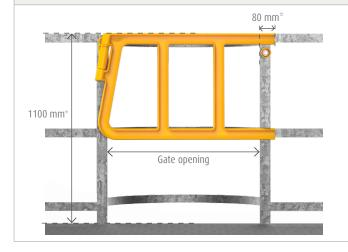
#### COMPLIANCE

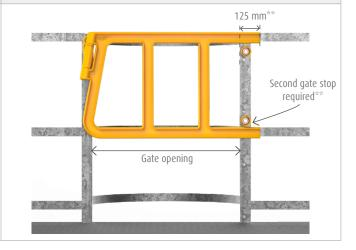
The Double Axes Gate, with an opening up to 950mm, DOES comply with:

- Safety standard EN14122-3 chapter 8.2 (tested on strength and TÜV certified, with certificate available upon request)
- Safety standard EN14122-3 chapter 7.1.4. (hand and knee rail)

For Regulations ISO14122-3 and OSHA1910-1910.29; ensure a minimum overlap of 80mm and maintain the top edge of the top rail at a height of 1100mm above the walking surface\*.

The Double Axes Gate, with an opening of up to 820mm, is TÜV certified (certificate available upon request) and complies with safety standards B-92-1143 and NBN-ISO 7892:1992 (Large Soft Body Test). To adhere to these safety standards, the Double Axes Gate, with an opening up to 820mm, must be equipped with a secondary stop positioned above the lower bar and ensure a minimum overlap of 125mm\*.

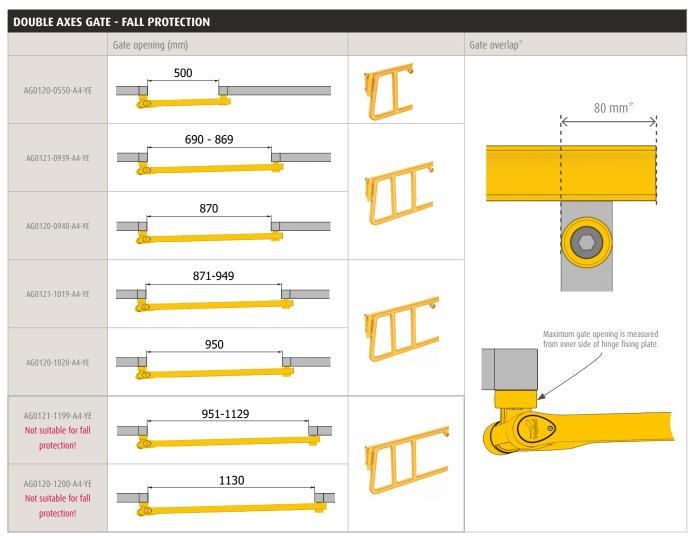




SPECSHEET >>> 199



#### **REFERENCES - DOUBLE AXES GATE**



<sup>\*</sup>Minimum overlap is required to ensure compliance with regulations ISO14122-3 and OSHA1910-1910.29.



\*The top edge of the top rail must be at a height of 1100mm above the walking surface to ensure compliance with regulations ISO 14122-3 and OSHA 1910-1910.29.





## **REFERENCES - DOUBLE AXES GATE**

| DOUBLE AXES GA      | TE - ACCESSORIES   |
|---------------------|--|
| AG0199-0003-0610BL* | End cap<br>Black aluminium<br>(incl fixations)           |
| AG0199-0002-0385BL  | Sign board<br>250x385mm<br>Black<br>(incl fixations)     |
| AG0199-0004-0016A2  | Magnectic locking system 16kg pullpower (incl fixations) |
| AG0199-0001-0050BL  | Safety knob<br>Black<br>Rubber<br>(incl fixations)       |

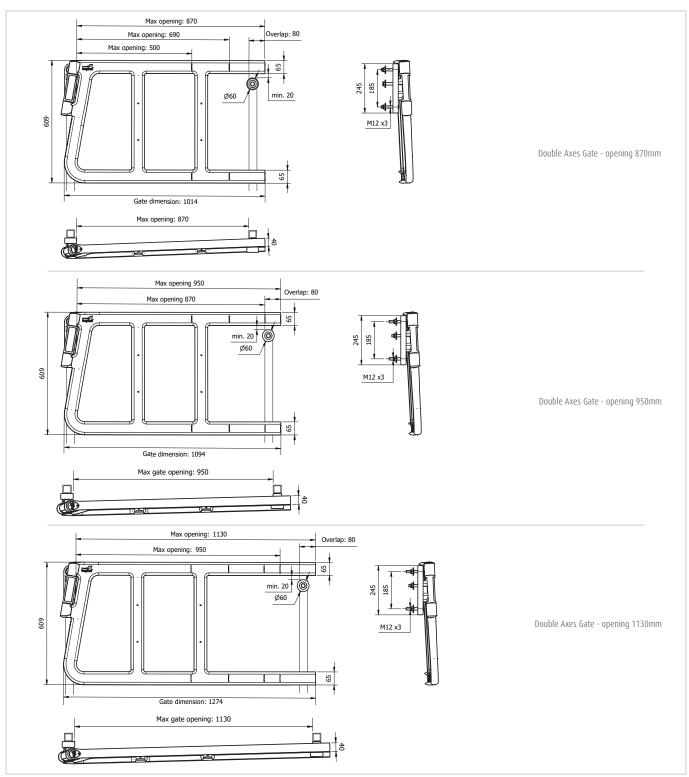
 $<sup>\</sup>ensuremath{^{\circ}}$  The End cap must not come into contact with the support block.

| DOUBLE AXES GAT     | E - ACCESSORIES                                    |
|---------------------|--|
| AG0199-0005-00160YE | Support Block (incl fixations)                     |
| AG0199-0006-0055A4  | L-Bracket<br>(incl fixations)                      |
| AG0199-0005-0245A4  | Pipe fixing system Tubes 037-52mm (incl fixations) |
| AG0199-0005-00IPYE  |  |
| AG0199-0005-00PFYE  |  |





### **TECHNICAL DRAWINGS - DOUBLE AXES GATE**





## **TECHNICAL DRAWINGS - DOUBLE AXES GATE**

